### 東京大学社会科学研究所附属社会調査・データアーカイブ研究センターSSJデータアーカイブ

調査番号 0979

調査票

調査名 外交に関する世論調査 (パネルWave1-12), 2011.10-2012.9 本調査票を引用する際には出典を明記してください。

Issue 2, p.1

### Survey on the images of foreign countries and current topics (Issue 2)

### Q1

How often do you watch news on TV? Please choose one of the following. (Only one)

- 1. Don't watch at all
- 2. Approximately once a week
- 3. Approximately 2-3 times a week
- 4. Approximately 4-5 times a week
- 5. Every day or almost every day
- 6. Don't know
- 7. Don't want to answer

### Q2

How often do you read printed newspapers? Please choose one of the following. (Only one)

- 1. Don't read at all
- 2. Approximately once a week  $\rightarrow$  Go to Q2SQ1
- 3. Approximately 2-3 times a week  $\rightarrow$  Go to Q2SQ1
- 4. Approximately 4-5 times a week  $\rightarrow$  Go to Q2SQ1
- 5. Every day or almost every day  $\rightarrow$  Go to Q2SQ1
- 6. Don't know
- 7. Don't want to answer

# Q2SQ1

Which newspaper do you usually read? Please choose one of the following. (Only one)

- 1. Yomiuri Shimbun  $\rightarrow$  Go to Q2SSQ1
- 2. Asahi Shimbun  $\rightarrow$  Go to Q2SSQ1
- 3. Mainichi Shimbun  $\rightarrow$  Go to Q2SSQ1
- 4. Nihon Keizai Shimbun  $\rightarrow$  Go to Q2SSQ1
- 5. Sankei Shimbun  $\rightarrow$  Go to Q2SSQ1
- 6. A regional newspaper  $\rightarrow$  Go to Q2SSQ1
- 7. A sports newspaper
- 8. Other newspaper
- 9. Don't know
- 10. Don't want to answer

### Q2SSQ1

When you usually read a newspaper, what parts of it do you read? (One for each)

	Read	Read	Read	Don't	Don't want
--	------	------	------	-------	------------

	almost	sometimes	almost	know	to answer
	every time		never		
Front page (general section)	1	2	3	4	5
Politics section	1	2	3	4	5
Economic section	1	2	3	4	5
International section	1	2	3	4	5
Cultural section	1	2	3	4	5
Editorial/ commentary	1	2	3	4	5
Articles on everyday life/ society	1	2	3	4	5
Stocks/ market situation	1	2	3	4	5
Sports section	1	2	3	4	5
TV listings	1	2	3	4	5

### Q3

Are you interested in politics? (Only one)

- 1. Interested
- 2. Interested to some degree
- 3. Not very interested
- 4. Not interested
- 5. Don't know
- 6. Don't want to answer

### Q4

Are you interested in international issues facing Japan? (Only one)

- 1. Interested
- 2. Interested to some degree
- 3. Not very interested
- 4. Not interested
- 5. Don't know
- 6. Don't want to answer

### \*The split goes as follows.

Respondents who read the first page of Yomiuri according to Q2SQ and Q2SSQ1: Group A  $\,$ 

Respondents who read the first page of Asahi according to Q2SQ and Q2SSQ1: Group B

Respondents who read the first page of Nikkei according to Q2SQ and Q2SSQ1: Group C

Respondents not falling into Group A, B, or C, are divided randomly into three groups: Group D, Group E, Group F

## Pattern 1 (Randomization: Groups A and D according to the above-mentioned split)

### $Q4_2_1$

Next, we present a list of events and occurrences that drew special attention during the previous month (October 2011). Which of these events and occurrences is, in your opinion, the most important one for Japan? And which of these is, in your opinion, the most important one for you personally? Please choose one for each. (One for each)

	Most important for Japan	Most important for you
Nuclear power plant/ radiation issue	1	1
Financial crisis in Europe	2	2
Pension issue	3	3
Pro baseball: Fukuoka SoftBank Hawks'	4	4
successive victories		
At World Artistic Gymnastics	5	5
Championships, Kohei Uchimura set a		
record by winning the world title for the		
third time consecutively		
Morio Kita died	6	6
Number of children on waiting lists of	7	7
childcare facilities decreased for the first		
time in 4 years		
Japan's population decreases	8	8
Bank of Japan pursues further monetary	9	9
relaxation		

### Pattern 2 (Randomization: Groups B and E according to the above-mentioned split)

### $Q4_2_2$

Next, we present a list of events and occurrences that drew special attention during the previous month (October 2011). Which of these events and occurrences is, in your opinion, the most important one for Japan? And which of these is, in your opinion, the most important one for you personally? Please choose one for each. (One for each)

	Most important for Japan	Most important for you
Nuclear power plant/ radiation issue	1	1
Financial crisis in Europe	2	2
Gaddafi's death / Situation in Libya	3	3
Japan to bid for Arctic oil fields	4	4
Osaka High Court decided that	5	5
"discrimination of extramarital children in		
terms of inheritance is unconstitutional"		

Asaka housing case	6	6
Municipal merger bonds' term to be	7	7
extended by 5 years		
MEXT survey: "Gap in children's physical	8	8
abilities increases"		
China's Jiang Zemin's appeal	9	9

# Pattern 3 (Randomization: Groups C and F according to the above-mentioned split)

### $Q4_2_3$

Next, we present a list of events and occurrences that drew special attention during the previous month (October 2011). Which of these events and occurrences is, in your opinion, the most important one for Japan? And which of these is, in your opinion, the most important one for you personally? Please choose one for each. (One for each)

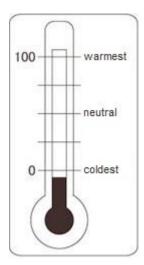
	Most important for Japan	Most important for you
Financial crisis in Europe	1	1
Flood in Thailand	2	2
Yen strengthening	3	3
Government aims to provide more than	4	4
200 public facilities with private electric		
sources		
East Asian top-level summit called for	5	5
stabilization in East China Sea		
Market conditions of world sea transport	6	6
deteriorate		
Agreement for DeNA to acquire Yokohama	7	7
BayStars baseball team		
Amnesty for state crimes in Myanmar	8	8
Third reading of the budget finished	9	9

### $Q_5$

Do you support, or not support the current Noda Cabinet? (Only one)

- 1. Support
- 2. Do not support
- 3. Don't know
- 4. Don't want to answer

Please rate your feelings (degree of favorability) toward political parties listed below, by using something called "feeling thermometer". If the "warmest" is 100 degrees, the "coldest" is 0 degrees, and neither "warm" nor "cold" is 50 degrees, what temperature expresses your feelings? If you don't know, please enter "888"; if you don't want to answer, please enter "999". (Please answer about each item. Half-width numbers only)



Democratic Party of Japan	$\rightarrow$	(	) degree:
Liberal Democratic Party	$\rightarrow$	(	) degrees
New Komeito	$\rightarrow$	(	) degrees
Japanese Communist Party	$\rightarrow$	(	) degrees
Social Democratic Party	$\rightarrow$	(	) degrees
Your Party	$\rightarrow$	(	) degrees

# Q7\_1 [Fresh sample split A]

[Once randomly assigned to either A or B, the respondents should always be presented with A or B from Q7 onward: fixed]

Are you satisfied or not satisfied with your well-being at present time? (Only one)

- 1. Satisfied
- 2. Mostly satisfied
- 3. Neither
- 4. Somewhat dissatisfied
- 5. Dissatisfied
- 6. Don't know
- 7. Don't want to answer

### Q7\_2 [Fresh sample split B]

How has your well-being changed compared to one month ago? (Only one)

1. Improved

- 2. Improved a little
- 3. Has not changed
- 4. Worsened a little
- 5. Worsened
- 6. Don't know
- 7. Don't want to answer

# Q7\_3 [Panel (common)]

Are you satisfied or not satisfied with your well-being at present time? (Only one)

- 1. Satisfied
- 2. Mostly satisfied
- 3. Neither
- 4. Somewhat dissatisfied
- 5. Dissatisfied
- 6. Don't know
- 7. Don't want to answer

## Q8\_1 [Fresh sample split A]

Do you think that your well-being is influenced or not influenced by government's policies? (Only one)

- 1. Influenced
- 2. Influenced to some degree
- 3. Hardly influenced
- 4. Not influenced
- 5. Don't know
- 6. Don't want to answer

### Q8\_2 [Fresh sample split B]

Do you think that the changes in your well-being are influenced or not influenced by government's policies? (Only one)

- 1. Influenced
- 2. Influenced to some degree
- 3. Hardly influenced
- 4. Not influenced
- 5. Don't know
- 6. Don't want to answer

# Q8\_3 [Panel (common)]

Do you think that your well-being is influenced or not influenced by government's policies? (Only one)

- 1. Influenced
- 2. Influenced to some degree
- 3. Hardly influenced
- 4. Not influenced
- 5. Don't know
- 6. Don't want to answer

# Q9\_1 [Fresh sample split A]

How do you consider the current situation of the Japanese economy? (Only one)

- 1. Good
- 2. Somewhat good
- 3. Neither good nor bad
- 4. Somewhat bad
- 5. Bad
- 6. Don't know
- 7. Don't want to answer

# Q9\_2 [Fresh sample split B]

How do you consider the current situation of the Japanese economy has changed compared to one month ago? (Only one)

- 1. Improved
- 2. Improved a little
- 3. Has not changed
- 4. Worsened a little
- 5. Worsened
- 6. Don't know
- 7. Don't want to answer

### Q9\_3 [Panel (common)]

How do you consider the current situation of the Japanese economy? (Only one)

- 1. Good
- 2. Somewhat good
- 3. Neither good nor bad
- 4. Somewhat bad
- 5. Bad
- 6. Don't know

### 7. Don't want to answer

# Q10\_1 [Fresh sample split A]

Do you think that the current situation of the Japanese economy is influenced or not influenced by government's policies? (Only one)

- 1. Influenced
- 2. Influenced to some degree
- 3. Hardly influenced
- 4. Not influenced
- 5. Don't know
- 6. Don't want to answer

# Q10\_2 [Fresh sample split B]

Do you think that the changes in the situation of the Japanese economy are influenced or not influenced by government's policies? (Only one)

- 1. Influenced
- 2. Influenced to some degree
- 3. Hardly influenced
- 4. Not influenced
- 5. Don't know
- 6. Don't want to answer

# Q10\_3 [Panel (common)]

Do you think that the situation of the Japanese economy is influenced or not influenced by the government's policies? (Only one)

- 1. Influenced
- 2. Influenced to some degree
- 3. Hardly influenced
- 4. Not influenced
- 5. Don't know
- 6. Don't want to answer

### Q11-1

Next, we would like to ask you about opinions and feelings that you hold in your daily life. Do you agree or disagree with the following opinions? Please answer by choosing one for each. (One for each)

	Strongly	Agree	Neither	Disagree	Strongly	Don't	Don't	
	agree		agree		disagree	know	want	
			nor				to	

			disagree				answer
In order to keep the sustainable	1	2	3	4	5	6	7
pension system, consumption							
tax should be increased.							
Small government is better,	1	2	3	4	5	6	7
even if the quality of the							
government service such as the							
social welfare program becomes							
poorer.							
The local election suffrage	1	2	3	4	5	6	7
should be granted to permanent							
residents (foreigners).							

Q11\_2\_1 We would like to ask you about the Trans-Pacific Partnership (TPP). There are those who support Japan's participation in the TPP and those who oppose to it. What do you think about it? (Only one)

- 1. Support
- 2. Rather support
- 3. Neither support nor oppose
- 4. Rather oppose
- 5. Oppose
- 6. Don't know
- 7. Don't want to answer

For Q11\_2\_2A, Q11\_2\_3A / Q11\_2\_2B, Q11\_2\_3B, sample is split in two Both panel and fresh samples are split into A and B.

### Q11\_2\_2A

## [Randomize. "None is applicable", "None besides those chosen", "Don't know" are fixed]

If Japan enters the TPP, it is said there will be those who will benefit and those who will lose from it. Who of the following will, in your opinion, benefit from it? Please choose up to 5 items applicable. If you think "None is applicable", please answer so. If you have chosen less than 5 items, please answer "None besides those chosen" in the end. (Up to 5)

Consumers	Patients	Investors
Export industry	Elderly	Foreign-affiliated companies
Import industry	Students	USA
Big businesses	Construction workers	China
Small and medium-sized businesses	Telecommunications industry	South Korea

Factory workers	Textile / apparel industry	Australia
Workers not in regular employment	Pharmaceutical industry	Singapore
Rice producing farmers	Service industry	Indonesia
Vegetables producing farmers	Food services industry	
Fruit producing farmers	Automobile industry	
Livestock / dairy producing farmers	Consumer electronics makers	None is applicable
Office workers	Trade companies	None besides those chosen
Doctors	Finance / insurance companies	Don't know

# [Same randomization pattern as in Q11\_2\_2A. "None is applicable", "None besides those chosen" "Don't know" are fixed]

### Q11\_2\_3A

And who of these will, in your opinion, lose from it? Please choose up to 5 items applicable. (Up to 5).

Consumers	Patients	Investors
Export industry	Elderly	Foreign-affiliated companies
Import industry	Students	USA
Big businesses	Construction workers	China
Small and medium-sized businesses	Telecommunications industry	South Korea
Factory workers	Textile / apparel industry	Australia
Workers not in regular employment	Pharmaceutical industry	Singapore
Rice producing farmers	Service industry	Indonesia
Vegetables producing farmers	Food services industry	
Fruit producing farmers	Automobile industry	
Livestock / dairy producing farmers	Consumer electronics makers	None is applicable
Office workers	Trade companies	None besides those chosen
Doctors	Finance / insurance companies	Don't know

### Q11\_2\_2B

### [Randomize. "None is applicable", "None besides those chosen", "Don't know" are fixed]

If Japan enters the TPP, it said there will be those who will benefit and those will lose from it. Who of the following will, in your opinion, lose from it? Please choose up to 5 items applicable. If it is "None is applicable", please answer so. If you have chosen less than 5 items, please answer "None besides those chosen" in the end. (Up to 5)

Consumers	Patients	Investors
Export industry	Elderly	Foreign-affiliated companies
Import industry	Students	USA
Big businesses	Construction workers	China

Small and medium-sized businesses	Telecommunications industry	South Korea		
Factory workers	Textile / apparel industry	Australia		
Workers not in regular employment	Pharmaceutical industry	Singapore		
Rice producing farmers	Service industry	Indonesia		
Vegetables producing farmers	Food services industry			
Fruit producing farmers	Automobile industry			
Livestock / dairy producing farmers	Consumer electronics makers	None is applicable		
Office workers	Trade companies	None besides those chosen		
Doctors	Finance / insurance companies	Don't know		

# [Same randomization pattern as in Q11\_2\_2B. "None is applicable", "None besides those chosen", "Don't know" are fixed]

Q11\_2\_3B

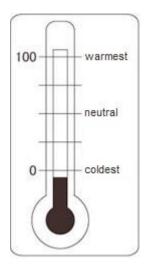
And who of these will, in your opinion, benefit from it? Please choose up to 5 items applicable. (Up to 5).


Consumers	Patients	Investors		
Export industry	Elderly	Foreign-affiliated companies		
Import industry	Students	USA		
Big businesses	Construction workers	China		
Small and medium-sized businesses	Telecommunications industry	South Korea		
Factory workers	Textile / apparel industry	Australia		
Workers not in regular employment	Pharmaceutical industry	Singapore		
Rice producing farmers	Service industry	Indonesia		
Vegetables producing farmers	Food services industry			
Fruit producing farmers	Automobile industry			
Livestock / dairy producing farmers	Consumer electronics makers	None is applicable		
Office workers	Trade companies	None besides those chosen		
Doctors	Finance / insurance companies	Don't know		

### Q12

# [Countries: Group A – every month. Group B and Group C – alternating every month. Randomized] [In November, Group B is not shown]

In the same way as we asked previously about political parties, please rate your feelings (degree of favorability) toward countries listed below, by using feeling thermometer. If the "warmest" is 100 degrees, the "coldest" is 0 degrees, and neither "warm" nor "cold" is 50 degrees, please answer with a number. If you don't know, please enter "888"; if you don't want to answer, please enter "999". (Please answer about each item. Half-width numbers only)





### Q13

Do you think that whether people from other countries do or do not feel favorable towards Japan is influenced or not influenced by Japanese government's policies? (Only one)

- 1. Influenced
- 2. Influenced to some degree
- 3. Hardly influenced
- 4. Not influenced
- 5. Don't know
- 6. Don't want to answer

# Q14\_1 [Fresh sample split A]

### Countries: same as in Q12, order is the same

How do you consider the current situation of relations between Japan and each of the countries listed below? (One for each)

	Good	Somewhat	Neither	Somewhat	Bad	Don't	Don't
		good	good nor	bad		know	want to
			bad				answer
USA	1	2	3	4	5	6	7
China							
South	1	2	3	4	5	6	7
Korea							
Germany	1	2	3	4	5	6	7
Thailand	1	2	3	4	5	6	7
India	1	2	3	4	5	6	7
Russia	1	2	3	4	5	6	7
North	1	2	3	4	5	6	7
Korea							
Brazil	1	2	3	4	5	6	7
France	1	2	3	4	5	6	7
Australia	1	2	3	4	5	6	7
United	1	2	3	4	5	6	7
Kingdom							
Taiwan	1	2	3	4	5	6	7
Vietnam	1	2	3	4	5	6	7
Canada	1	2	3	4	5	6	7
Saudi	1	2	3	4	5	6	7
Arabia							

# Q14\_2 [Fresh sample split B]

### Countries: same as in Q12, in the same order

How do you consider the relations between Japan and each of the countries listed below have changed compared to one month before? (One for each)

	Improved	Improved	Have not	Worsened	Worsened	Don't	Don't
		a little	changed	a little		know	want to
							answer
USA	1	2	3	4	5	6	7
China	1	2	3	4	5	6	7
South	1	2	3	4	5	6	7

Korea							
Germany	1	2	3	4	5	6	7
Thailand	1	2	3	4	5	6	7
India	1	2	3	4	5	6	7
Russia	1	2	3	4	5	6	7
North	1	2	3	4	5	6	7
Korea							
Brazil	1	2	3	4	5	6	7
France	1	2	3	4	5	6	7
Australia	1	2	3	4	5	6	7
United	1	2	3	4	5	6	7
Kingdom							
Taiwan	1	2	3	4	5	6	7
Vietnam	1	2	3	4	5	6	7
Canada	1	2	3	4	5	6	7
Saudi	1	2	3	4	5	6	7
Arabia							

# Q14\_3 [Panel (common)]

# Countries: same as in Q12, in the same order

How do you consider the current situation of relations between Japan and each of the countries listed below? (One for each)

	Good	Somewhat	Neither	Somewhat	Bad	Don't	Don't
		good	good nor	bad		know	want to
			bad				answer
USA	1	2	3	4	5	6	7
China	1	2	3	4	5	6	7
South	1	2	3	4	5	6	7
Korea							
Germany	1	2	3	4	5	6	7
Thailand	1	2	3	4	5	6	7
India	1	2	3	4	5	6	7
Russia	1	2	3	4	5	6	7
North	1	2	3	4	5	6	7
Korea							
Brazil	1	2	3	4	5	6	7
France	1	2	3	4	5	6	7

Australia	1	2	3	4	5	6	7
United	1	2	3	4	5	6	7
Kingdom							
Taiwan	1	2	3	4	5	6	7
Vietnam	1	2	3	4	5	6	7
Canada	1	2	3	4	5	6	7
Saudi	1	2	3	4	5	6	7
Arabia							

# Q15\_1 [Fresh sample split A]

Do you think that the current situation of Japan's relations with other countries is influenced or not influenced by the Japanese government's policies? (Only one)

- 1. Influenced SQ
- 2. Influenced to some degree SQ
- 3. Hardly influenced SQ
- 4. Not influenced SQ
- 5. Don't know
- 6. Don't want to answer

# Q15\_2 [Fresh sample split B]

Do you think that the changes of Japan's relations with other countries influence or do not influence the Japanese government? (Only one)

- 1. <u>Influence</u> SQ
- 2. Influence to some degree SQ
- 3. Hardly influence SQ
- 4. Do not influence SQ
- 5. Don't know
- 6. Don't want to answer

### Q15\_3 [Panel (common)]

Do you think that the current situation of Japan's relations with other countries is influenced or not influenced by the Japanese government's policies? (Only one)

- 1. <u>Influenced SQ</u>
- 2. <u>Influenced to some degree SQ</u>
- 3. Hardly influenced SQ
- 4. Not influenced SQ
- 5. Don't know
- 6. Don't want to answer

### Q15SQ1 (common for all)

When you answered that the government's policies [influence/ influence to some degree/ hardly influence/ don't influence] (—insert as in Q15), did you think of Japan's relations with some particular country? If so, what country was that? (Only one)

- 1. Thought of relations with a particular country (Country name:
- 2. Did not think of relations with a particular country
- 3. Don't know
- 4. Don't want to answer

Q16

To denote political stance, people talk of "conservative" and "progressive". If 0 is progressive, and 10 is conservative, what is your political stance? Please choose a number from 0 to 10. (Only one)

Progressive										Conservative	Don't	Don't
											know	want
												to
												answer
0	1	2	3	4	5	6	7	8	9	10	99	999

Next, we would like to ask several questions about international organizations and international situation.

### [Q17S1~Q17S6: Fresh sample only]

Q17S1. Which country is the current Secretary-General of the United Nations from? (Only one) [Randomized; "Don't know" is fixed]

- 1. USA
- 2. China (People's Republic of China)
- 3. Ghana
- 4. South Korea (Republic of Korea)
- 5. Don't know

Q17S2. Which of the following is the international organization called by the abbreviation NATO? (Only one) [Randomized; "Don't know" is fixed]

- 1. An organization formed according to the treaty aimed at protecting the environment of the Arctic
- 2. An international organization aimed at promoting free trade on the North American continent
- 3. A military alliance of the US, Canada, and major European countries
- 4. A non-profit organization aiming to promote tourism and cultural exchange between South and North America

### 5. Don't know

Q17S3. Which of the following is the international organization called by the abbreviation IMF? (Only one) [Randomized; "Don't know" is fixed]

- 1. World Trade Organization
- 2. International Monetary Fund
- 3. Security Council
- 4. Intergovernmental Panel on Climate Change
- 5. Don't know

Q17S4. Which of the following is the international agreement concluded in 1985 by five developed countries, including US and Japan, and aimed at regulating exchange rates and depreciating the US dollar in relation to the Japanese yen? (Only one) [Randomized; "Don't know" is fixed]

- 1. Geneva Agreement
- 2. Plaza Accord
- 3. Bretton Woods Agreement
- 4. Washington Agreement
- 5. Don't know

Q17S5. Which of the following international organizations currently has a Japanese citizen as its chief? (Only one) [Randomized; "Don't know" is fixed]

- 1. UNESCO (United Nations Educational, Scientific and Cultural Organization)
- 2. UNICEF (United Nations Children's Fund)
- 3. IAEA (International Atomic Energy Agency)
- 4. WHO (World Health Organization)
- 5. Don't know

Q17S6. Which of the following countries has the largest Islamic population? (Only one) [Randomized; "Don't know" is fixed]

- 1. Pakistan
- 2. Saudi Arabia
- 3. Indonesia
- 4. United Arab Emirates
- 5. Don't know

## Q18\_1 [Fresh sample split A; panel sample split A (same split as in the October survey)]

Next, we would like to ask you to evaluate the government's performance. Separating domestic policies from policies of defense and foreign relations, how do you evaluate the Noda Cabinet's

### performance in each of these areas? (One for each)

	Approve	Disapprove	Don't know	Don't want to
				answer
Domestic policy	1	2	3	4
Defense/ foreign policy	1	2	3	4

# Q18\_2 [Fresh sample split B; panel sample split B (same split as in the October survey)]

Next, we would like to ask you to evaluate the government's performance. How do you evaluate the Noda Cabinet's performance in each of these policy areas? (One for each)

	Approve	Disapprove	Don't know	Don't want to
				answer
Economy	1	2	3	4
Welfare	1	2	3	4
Education	1	2	3	4
Order and safety	1	2	3	4
Defense	1	2	3	4
Foreign trade	1	2	3	4
Assistance to	1	2	3	4
developing countries				
Global environment	1	2	3	4

### Q20

Generally speaking, do you think that at the present time Japan is going in the right direction or in the wrong direction? (Only one)

- 1. In the right direction
- 2. In the wrong direction
- 3. Don't know
- 4. Don't want to answer

### Q21

Which do you think are more important for the future of Japan – issues of domestic policy or issues of relations with foreign countries? (Only one)

- 1. Issues of domestic policy are more important
- 2. Issues of relations with foreign countries are more important
- 3. Both are approximately equal in importance
- 4. Don't know
- 5. Don't want to answer

# Q22\_1 [Panel (common); Fresh sample split X and z]

In your opinion, to what degree do the countries listed below have influence in the world? If "I think that it has no influence at all" is 0, and "I think that it has extremely high influence" is 10, please choose a number from 0 to 10. (Please answer about each item)

	I think										I think	Don't	Don't
	that it										that it	know	want
	has no										has		to
	influence										extremely		answer
	at all										high		
											influence		
USA	0	1	2	3	4	5	6	7	8	9	10	99	999
China	0	1	2	3	4	5	6	7	8	9	10	99	999
India	0	1	2	3	4	5	6	7	8	9	10	99	999
Russia	0	1	2	3	4	5	6	7	8	9	10	99	999
South Korea	0	1	2	3	4	5	6	7	8	9	10	99	999
Saudi Arabia	0	1	2	3	4	5	6	7	8	9	10	99	999
Taiwan	0	1	2	3	4	5	6	7	8	9	10	99	999
North Korea	0	1	2	3	4	5	6	7	8	9	10	99	999
EU (Germany, United	0	1	2	3	4	5	6	7	8	9	10	99	999
Kingdom, France, etc)													
ASEAN (Singapore,	0	1	2	3	4	5	6	7	8	9	10	99	999
Malaysia, Indonesia,													
Thailand, etc)													
Japan	0	1	2	3	4	5	6	7	8	9	10	99	999

# Q22\_2 [Fresh sample split Y]

In your opinion, to what degree do the countries listed below have influence on Japan? If "I think that it has no influence at all" is 0, and "I think that it has extremely high influence" is 10, please choose a number from 0 to 10. (One for each)

	I think										I think	Don't	Don't
	that it										that it	know	want
	has no										has		to
	influence										extremely		answer
	at all										high		
											influence		
USA	0	1	2	3	4	5	6	7	8	9	10	99	999
China	0	1	2	3	4	5	6	7	8	9	10	99	999
India	0	1	2	3	4	5	6	7	8	9	10	99	999

Russia	0	1	2	3	4	5	6	7	8	9	10	99	999
South Korea	0	1	2	3	4	5	6	7	8	9	10	99	999
Saudi Arabia	0	1	2	3	4	5	6	7	8	9	10	99	999
Taiwan	0	1	2	3	4	5	6	7	8	9	10	99	999
North Korea	0	1	2	3	4	5	6	7	8	9	10	99	999
EU (Germany, United	0	1	2	3	4	5	6	7	8	9	10	99	999
Kingdom, France, etc)													
ASEAN (Singapore,	0	1	2	3	4	5	6	7	8	9	10	99	999
Malaysia, Indonesia,													
Thailand, etc)													

# Q23\_1 [Panel (common); Fresh sample split x]

In your opinion, to what degree do these countries have influence on Japan? If "I think that it has no influence at all" is 0, and "I think that it has extremely high influence" is 10, please choose a number from 0 to 10. (One for each)

	I think										I think	Don't	Don't
	that it										that it	know	want
	has no										has		to
	influence										extremely		answer
	at all										high		
											influence		
USA	0	1	2	3	4	5	6	7	8	9	10	99	999
China	0	1	2	3	4	5	6	7	8	9	10	99	999
India	0	1	2	3	4	5	6	7	8	9	10	99	999
Russia	0	1	2	3	4	5	6	7	8	9	10	99	999
South Korea	0	1	2	3	4	5	6	7	8	9	10	99	999
Saudi Arabia	0	1	2	3	4	5	6	7	8	9	10	99	999
Taiwan	0	1	2	3	4	5	6	7	8	9	10	99	999
North Korea	0	1	2	3	4	5	6	7	8	9	10	99	999
EU (Germany, United	0	1	2	3	4	5	6	7	8	9	10	99	999
Kingdom, France, etc)													
ASEAN (Singapore,	0	1	2	3	4	5	6	7	8	9	10	99	999
Malaysia, Indonesia,													
Thailand, etc)													

# Q23\_2 (Fresh sample split z)

In your opinion, what do the people from these countries think about Japan's influence in the world? If "they think that Japan has no influence" is 0, and "they think that Japan has extremely high

influence" is 10, please choose a number from 0 to 10. (One for each)

	They										They	Don't	Don't
	think										think	know	want
	that										that		to
	Japan										Japan		answer
	has no										has		
	influence										extremely		
	at all										high		
											influence		
USA	0	1	2	3	4	5	6	7	8	9	10	99	999
China	0	1	2	3	4	5	6	7	8	9	10	99	999
India	0	1	2	3	4	5	6	7	8	9	10	99	999
Russia	0	1	2	3	4	5	6	7	8	9	10	99	999
South Korea	0	1	2	3	4	5	6	7	8	9	10	99	999
Saudi Arabia	0	1	2	3	4	5	6	7	8	9	10	99	999
Taiwan	0	1	2	3	4	5	6	7	8	9	10	99	999
North Korea	0	1	2	3	4	5	6	7	8	9	10	99	999
EU (Germany, United	0	1	2	3	4	5	6	7	8	9	10	99	999
Kingdom, France, etc)													
ASEAN (Singapore,	0	1	2	3	4	5	6	7	8	9	10	99	999
Malaysia, Indonesia,													
Thailand, etc)													

# Q23\_3 [Fresh sample split Y]

Conversely, in your opinion, what do the people from these countries think about Japan's influence on their own country? If "they think that Japan has no influence" is 0, and "they think that Japan has extremely high influence" is 10, please choose a number from 0 to 10. (One for each)

	They										They	Don't	Don't
	think										think	know	want
	that										that		to
	Japan										Japan		answer
	has no										has		
	influence										extremely		
	at all										high		
											influence		
USA	0	1	2	3	4	5	6	7	8	9	10	99	999
China	0	1	2	3	4	5	6	7	8	9	10	99	999
India	0	1	2	3	4	5	6	7	8	9	10	99	999

Russia	0	1	2	3	4	5	6	7	8	9	10	99	999
South Korea	0	1	2	3	4	5	6	7	8	9	10	99	999
Saudi Arabia	0	1	2	3	4	5	6	7	8	9	10	99	999
Taiwan	0	1	2	3	4	5	6	7	8	9	10	99	999
North Korea	0	1	2	3	4	5	6	7	8	9	10	99	999
EU (Germany, United	0	1	2	3	4	5	6	7	8	9	10	99	999
Kingdom, France, etc)													
ASEAN (Singapore,	0	1	2	3	4	5	6	7	8	9	10	99	999
Malaysia, Indonesia,													
Thailand, etc)													

Next, we would like to ask you several questions about your own connections with other countries and people from other countries. If there are questions which are difficult to answer or which you do not want to answer, just select "Don't want to answer" and proceed.

### $Q24_{1}$

Have you lived abroad (in a country other than Japan) for 1 year or longer? If you have lived in several countries, but the total time is 1 year or more, please answer "I have". (Only one)

I haven't

I have  $\rightarrow$ Go to F9SF1,2

Don't want to answer

Q24\_1SQ1 This question is addressed to those who have lived abroad for longer than one year. For how many years have you lived abroad in total? (One for each) (Pull-down) (Error if Age < Total time abroad)

$\square$ years	(1~69	years)
-----------------	-------	--------

99 don't want to answer

Q24\_2SQ2 Please write the name of the country where you have lived longest. (Please do not use half-width katakana) (FA)

Country name [ ]

1. Don't want to answer

### $Q24_{2}$

Please choose all that applies to the company or organization you are working at, or your type of business. (Multiple answers possible)

- 1 Import materials and goods from other countries
- 2 Export materials and goods to other countries

- 3 Have production in other countries
- 4 Have no deals with other countries
- 5 Don't know
- 6 Don't want to answer

Q25

Do you currently have foreign friends or acquaintances, in Japan or abroad? Or do you have foreign relatives, for example, through marriage? (One for each)

	1-2	3-5	6-10	11 or more	Do not have	Don't want
					any	to answer
Foreign	1	2	3	4	5	6
friends /						
acquaintances						
living in						
Japan						
Foreign	1	2	3	4	5	6
friends /						
acquaintances						
living abroad						
Foreign	1	2	3	4	5	6
relatives						

### Q26

Under the current system, there are several ways to obtain Japanese citizenship, and recently, every year more than 10,000 people obtain Japanese citizenship through naturalization. Did you have Japanese citizenship from birth? (Only one)

- 1. I have Japanese citizenship from birth
- 2. I obtained Japanese citizenship through naturalization
- 3. Don't know
- 4. Don't want to answer

### Q26SQ1 (Only those who answered "2" in Q26)

What was your position prior to obtaining Japanese citizenship? (Only one)

- 1. Citizenship of China / Taiwan
- 2. Citizenship of South Korea / North Korea
- 3. Citizenship of Brazil
- 4. Citizenship of the Philippines
- 5. Citizenship of the US

- 6. Special permanent resident
- 7. Other ( )
- 8. Don't know
- 9. Don't want to answer

### Q27

Do you think that the number of immigrants to Japan should be... (Only one)

- 1. Increased a lot
- 2. Increased a little
- 3. Remain the same as it is
- 4. Reduced a little
- 5. Reduced a lot
- 6. Can't choose
- 7. Don't want to answer

### $Q28_{1}$

Using the scale below, how would you rate the following ethnic groups in Japan on each characteristic? First, do you think they are well integrated to the Japanese society or not integrated in general? A score of 1 "Not integrated" means that you think almost none of the people in that group are well integrated to the Japanese society, whereas a score of 7 means that you think almost all of the people in the group are integrated. You may choose any number in between that comes closest to where you feel people in the group stand. (One for each)

	Not						Integrated	Don't	Don't
	integrated							know	want to
									answer
Zainichi South Koreans who	1	2	3	4	5	6	7	8	9
have been living in Japan for a									
long time									
Zainichi North Koreans who	1	2	3	4	5	6	7	8	9
have been living in Japan for a									
long time									
Zainichi Chinese who have	1	2	3	4	5	6	7	8	9
been living in Japan for a long									
time									
Korean immigrants who came	1	2	3	4	5	6	7	8	9
to live in Japan relatively									
recently									
Chinese immigrants who came	1	2	3	4	5	6	7	8	9

to live in Japan relatively									
recently									
Brazilian immigrants who	1	2	3	4	5	6	7	8	9
came to live in Japan relatively									
recently									
Filipino immigrants who came	1	2	3	4	5	6	7	8	9
to live in Japan relatively									
recently									
American immigrants who	1	2	3	4	5	6	7	8	9
came to live in Japan relatively									
recently									

 $Q28\_2$  How about their trustworthiness? Do you think they are trustworthy or not trustworthy in general? (One for each)

	Not						Trustworthy	Don't	Don't
	trustworthy							know	want to
									answer
Zainichi South Koreans who	1	2	3	4	5	6	7	8	9
have been living in Japan for									
a long time									
Zainichi North Koreans who	1	2	3	4	5	6	7	8	9
have been living in Japan for									
a long time									
Zainichi Chinese who have	1	2	3	4	5	6	7	8	9
been living in Japan for a									
long time									
Korean immigrants who	1	2	3	4	5	6	7	8	9
came to live in Japan									
relatively recently									
Chinese immigrants who	1	2	3	4	5	6	7	8	9
came to live in Japan									
relatively recently									
Brazilian immigrants who	1	2	3	4	5	6	7	8	9
came to live in Japan									
relatively recently									
Filipino immigrants who	1	2	3	4	5	6	7	8	9
came to live in Japan									

relatively recently									
American immigrants who	1	2	3	4	5	6	7	8	9
came to live in Japan									
relatively recently									

### $Q28_{3}$

Then how likely do you think, is it that the following ethnic group members support or promotes the following policies? You can guess their policy stance from your impression. Please answer by a number from one to seven, using the following index. A score of 1 "Not likely to support at all" means that you think almost none of the people in that group are likely to support the policy, whereas a score of 7 means that you think almost all of the people in the group are likely to support it. If you cannot guess at all, please answer "Don't know." (One for each)

	Not						Very	Don't	Don't
	likely						likely	know	want to
	to						to		answer
	support						support		
	at all								
Increase the consumption	1	2	3	4	5	6	7	8	9
tax.									
Increase the social	1	2	3	4	5	6	7	8	9
security-related budget to									
expand the welfare									
program.									
Grant local election	1	2	3	4	5	6	7	8	9
suffrage to foreigners.									

Thank you for taking your time to answer these questions. Last, let us ask you something about yourself for the purpose of statistical analysis.

# F1 First, please choose your gender. (Only one)

- 1. Male
- 2. Female
- 3. Don't want to answer

### F2

How old are you? (Only one)

□□years old("below 19", "20", "21", ..., "69", "above 70")

### F3

Which of these is the school that you last attended (or are now attending)? (Only one)

- 1. Primary school / junior high school
- 2. High school
- 3. Junior college / technical college / technical school
- 4. University / Graduate school
- 5. Don't want to answer

### F4

What approximately was the income of your household last year, considering the income of all family members? Please include bonuses, extra work hours payments, and exclude taxes. (Only one)

- 1. Below 2,000,000 yen
- 2.  $2,000,000 \sim \text{below } 4,000,000 \text{ yen}$
- 3.  $4,000,000 \sim \text{below } 6,000,000 \text{ yen}$
- 4.  $6,000,000 \sim \text{below } 8,000,000 \text{ yen}$
- 5.  $8,000,000 \sim \text{below } 10,000,000 \text{ yen}$
- 6.  $10,000,000 \sim 12,000,000 \text{ yen}$
- 7.  $12,000,000 \sim 14,000,000 \text{ yen}$
- 8. 14,000,000 yen or more
- 9. Don't know
- 10. Don't want to answer

### F5

Not speaking about elections, which party do you usually support? (Only one) (Randomized, fixed

### from "Other" on)

- 1. Democratic Party of Japan
- 2. Liberal Democratic Party
- 3. New Komeito
- 4. Japanese Communist Party
- 5. Social Democratic Party
- 6. Your Party
- 7. Other
- 8. Do not support any
- 9. Don't want to answer

### F6

Are you currently married? (Only one)

- 1. Married
- 2. Not married
- 3. Don't want to answer

### F7

How many children do you have? (Only one)

- 1. 0
- 2. 1
- 3. 2 or more
- 4. Don't want to answer

### F8

On average, how much do use internet every day? (Only one)

- 1. Less than 30 minutes
- 2.  $30 \text{ minutes} \sim \text{less than } 1 \text{ hour}$
- 3. 1 hour  $\sim$  less than 2 hours
- 4. 2 hours ~ less than 3 hours

### F10

Generally speaking, which of the following describes your position in your current job? (Only one)

- 1 Manager/ executive →Go to F10SF1, 2
- <u>2 General office work (administrative work) under regular employment</u> →Go to F10SF1, 2
- 3 General office work (other than administrative work) under regular employment →Go to F10SF1,

2

- 4 Temporary employee/ part-time employee →Go to F10SF1, 2
- <u>5 Employee sent from a temp agency</u> →Go to F10SF1, 2
- 6 Self-employed/ free-lancer  $\rightarrow$ Go to F10SF1, 2
- 7 Working in family business →Go to F10SF1, 2
- 8 Working at home →Go to F10SF1, 2
- 9 Currently not working
- 10 Don't know
- 11 Don't want to answer

### F10SF1

Generally speaking, which of the following best describes the company or organization you are working at, or your type of business? (Only one)

- 1 Agriculture and fishery
- 2 Construction
- 3 Manufacturing
- 4 Electric power/ gas/ heat/ water supply industry
- 5 Transportation
- 6 Wholesale
- 7 Retail
- 8 Food services
- 9 Finance/insurance
- 10 Public service
- 11 Newspaper/ broadcasting/ publishing/ advertising/ film production
- 12 Information/ communication services
- 13 Healthcare/ welfare services
- 14 Education/research services
- 15 Law/ accounting services
- 16 Other service job
- 17 Don't know
- 18 Don't want to answer

### F11

Do you currently belong to some of the organizations listed below? (Multiple answers possible)

- 1 Neighborhood association
- 2 Parent-teacher association
- 3 Business organization
- 4 Farming cooperative/labor union
- 5 Consumer cooperative/ consumer organization
- 6 Volunteer organization
- 7 Neighborhood movement organization
- 8 Civil movement organization
- 9 Religious organization
- 10 Alumni association
- 11 Politician's supporters' association
- 12 Do not belong to any
- 13 Don't know
- 14 Don't want to answer

### F12

Finally, if you please, enter the 7 digits, or the first 3 digits of the postal code number and the

prefecture of the place you currently live, and the number of years that you have been living there. If
you do not want to give your postal code number, please enter "999-9999"
Postal code number $\square \square \square$
Prefecture (Pull-down for the 47 administrative divisions of Japan)
Years of residence $\Box\Box$ years (Pull-down. 0~69 years)
(Error if Age < Years of residence)